# The Big Book of Camping Hacks, Hints, and Help

Camping is a great way to get away from it all and enjoy the great outdoors. But it can also be a lot of work, especially if you're not prepared. That's where this book comes in. The Big Book of Camping Hacks, Hints, and Help is your ultimate guide to making your next camping trip a success.



#### The Big Book of Camping Hacks, Hints, and Help

by Gia Scott

Language : English File size : 2128 KB : Enabled Text-to-Speech Screen Reader : Supported Enhanced typesetting: Enabled Word Wise : Enabled Print length : 135 pages Lending : Enabled



This book is packed with over 1000 tips and tricks to help you make the most of your camping experience. You'll learn how to:

- Choose the right campsite
- Set up your tent
- Cook delicious meals over a campfire

Stay warm and dry in any weather

Keep your food safe from animals

And much more!

Whether you're a seasoned camper or a first-timer, this book has something for you. So pack your bags and get ready for your next adventure!

**Chapter 1: Choosing the Right Campsite** 

The first step to a successful camping trip is choosing the right campsite. Here are a few things to keep in mind:

Location: Where do you want to camp? Near a lake, river, or hiking trail? In a secluded spot or near other campers?

Size: How many people will be camping with you? Do you need a large campsite or a small one?

Amenities: What amenities are important to you? Do you need a fire pit, picnic table, or water hookup?

 Rules and regulations: Make sure to check the rules and regulations for the campground before you book your site.

Once you've considered these factors, you can start narrowing down your options. You can search for campgrounds online or in guidebooks. You can also call the campground directly to ask about availability and rates.

**Chapter 2: Setting Up Your Tent** 

Once you've chosen your campsite, it's time to set up your tent. Here are a few tips to make the process easier:

- Choose a level spot: This will help keep your tent from rolling around in the wind.
- Clear the area of rocks and debris: This will help prevent tears in your tent floor.
- Follow the instructions: Most tents come with instructions on how to set them up. Be sure to follow these instructions carefully.
- Use guy lines: Guy lines help to stabilize your tent in the wind. Be sure to stake them out securely.
- Check for leaks: Once your tent is set up, check for leaks by spraying it with water from a hose. If you find any leaks, seal them with seam sealer.

With a little practice, you'll be able to set up your tent in no time.

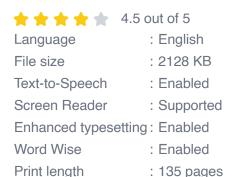
#### **Chapter 3: Cooking Delicious Meals Over a Campfire**

One of the best things about camping is cooking meals over a campfire. Here are a few tips to help you make the most of your campfire cooking experience:

Choose the right wood: Not all wood is created equal for campfire cooking. Hardwoods, such as oak and maple, burn hotter and longer than softwoods, such as pine and fir.

The Big Book of Camping Hacks, Hints, and Help






Lending




: Enabled



## **Spy Secrets That Can Save Your Life**

`In the world of espionage, survival is paramount. Intelligence operatives face life-threatening situations on a regular basis, and they rely...



### **An Elusive World Wonder Traced**

For centuries, the Hanging Gardens of Babylon have been shrouded in mystery. Now, researchers believe they have finally pinpointed the location of...